

2021 Perfect Storm for Housing







INCREASED DEMAND FOR HOUSING

LOW INTEREST RATES

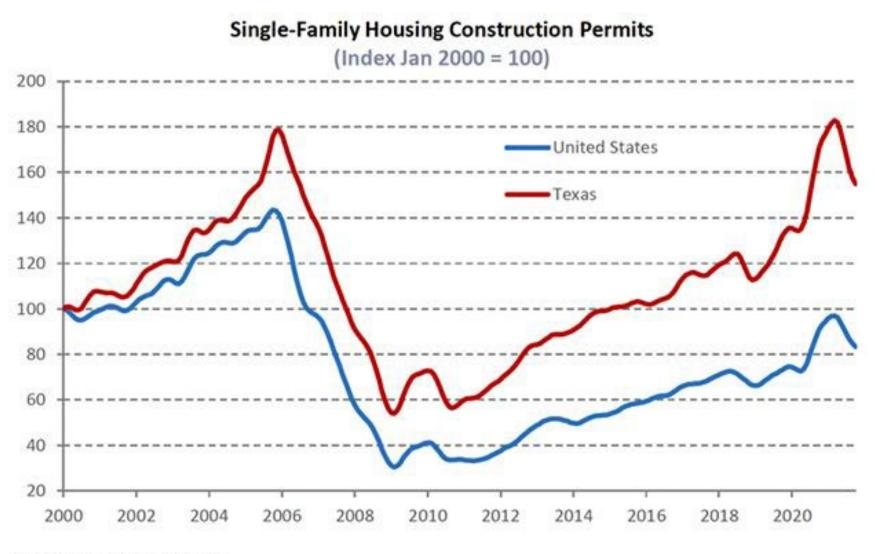
INCREASE MATERIAL COSTS HOME VALUES SKYROCKET

SUPPLY CHAIN DISRUPTIONS

LABOR SHORTAGES

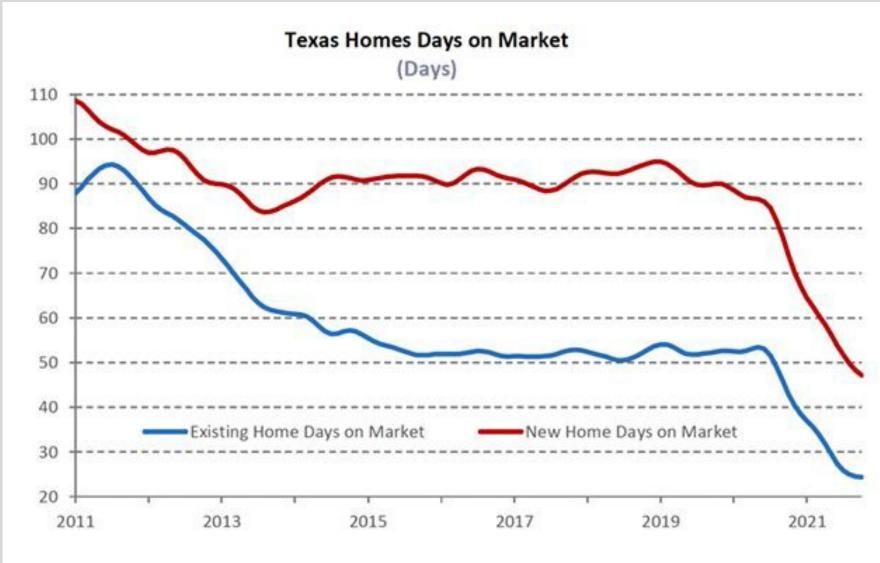
Single Family Permits





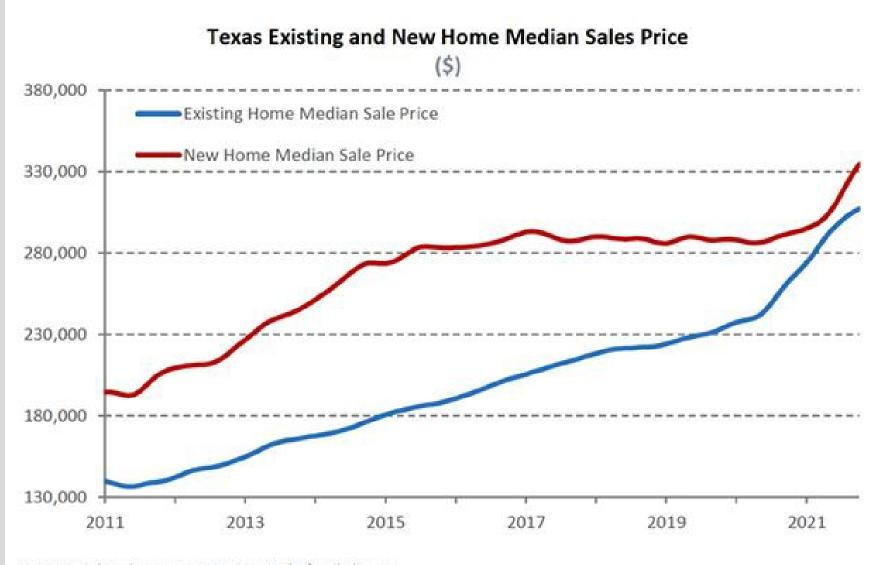
Note: Trend-cycle component.

Sources: U.S. Census Bureau and Texas Real Estate Research Center at Texas A&M University



Note: Trend-cycle component. For single-family homes.

Source: Texas Real Estate Research Center at Texas A&M University



Note: Trend-cycle component. For single-family homes.

Source: Texas Real Estate Research Center at Texas A&M University

NEW BUILD HOME SALES IN LAST 6 MO.

SOUTHLAND/BLUFFS

19 Total Sales, all 100% asking price, some higher Median Price \$354,900

Median PPSQ: \$180.49

Median Days on Market: 51

Median SQ: 1946

2 Saddleclub, PPSQ \$207



BENTWOOD

4 Total Sales, all 100% asking price, some higher

Median PPSQ: \$205.78

Median Sold Price: \$490,770

7 active, Median PPSQ \$217.55



NORTHSIDE

26 Total Sales, all 100% asking price, Median Price \$205,000

Median PPSQ: \$154.04

Median Days on Market: 66

Median SQ: 1281

6 Current Listings, PPSQ \$162.10



GRAPE CREEK/BUFFALO HEIGHTS

30 Total Sales, all 100% asking price or above

Median PPSQ: \$178.00

Median Days on Market: 153

Median SQ: 1778

22 Active listings, \$179/1730



WALL/CHRISTOVAL

4 Total Sales, Median 105% asking price, high 125%

Median PPSQ: \$186.84, High \$255.67

Median Days on Market: 170

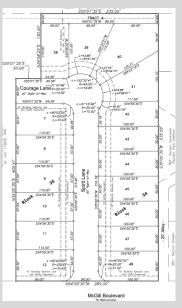
Median SQ: 1975

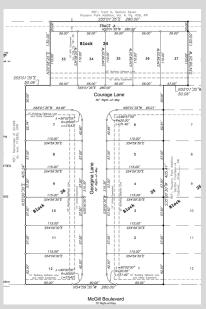
No available homes Median \$334,450

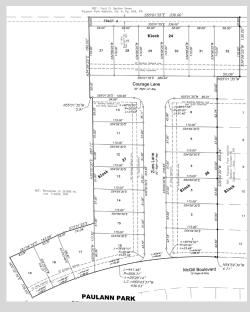


Paulann Park



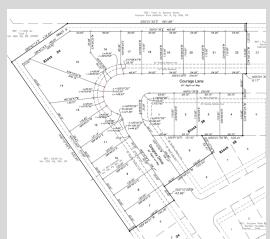






20.5 acres off McGill Street by Jorge Luna – 100 SFL





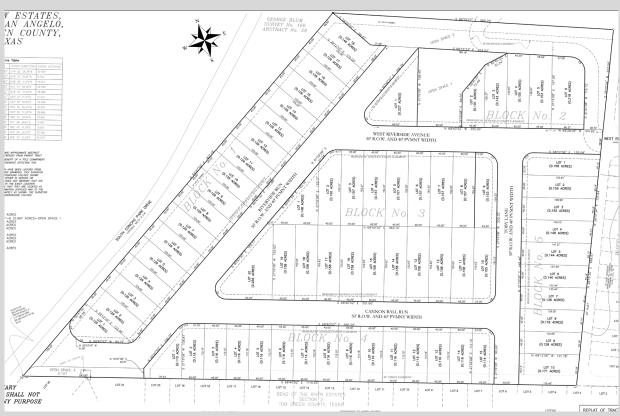
Lakeview



Off Armstrong by Mission Land Company– Multifamily & 50-70 SFL

RiverView Estates





Scott Allison & CV Construction off S. Concho Park Dr. Zero lot lines, patio homes 70 SFL

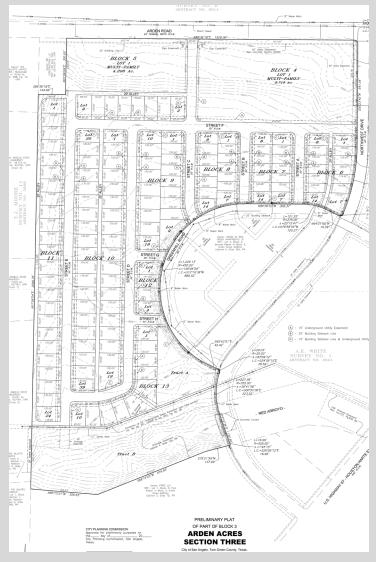
The Bluffs



Section 21; an extension of Amberton Parkway – 15 SFL

Arden Acres



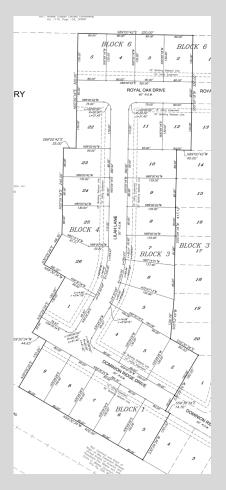


East of SAY baseball by SJWK LLC – 2 Multifamily units & 144 SFL

The Meridian

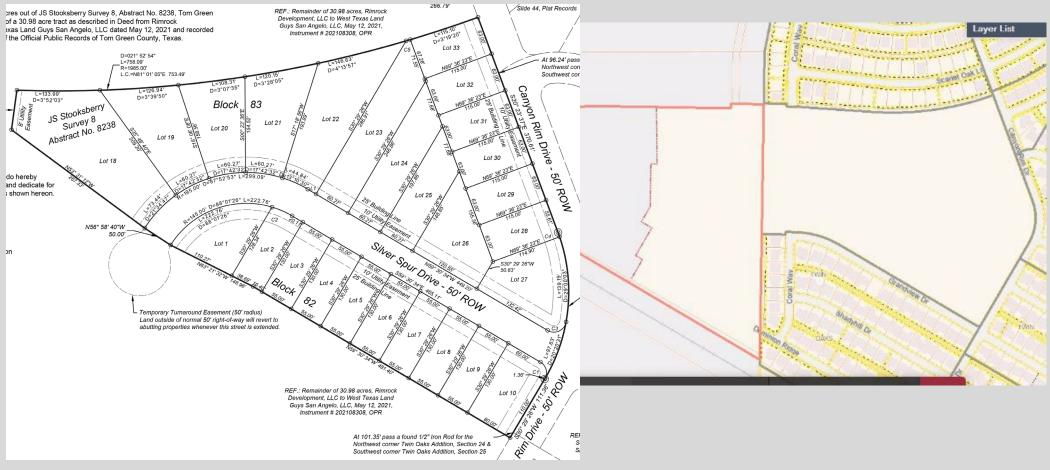






Continues development off Dominion and Royal Oak Drive – Sierra Vista Construction 95 SFL

The Enclave



Continues development off Canyon Rim and Grandview – West Texas Land Guys 25 SFL in Section 1

Twin Oaks Section 28



Continues development off Canyon Rim Drive – Tony Jones Homes 21 SFL

Baker Ranch 3, 4, 5



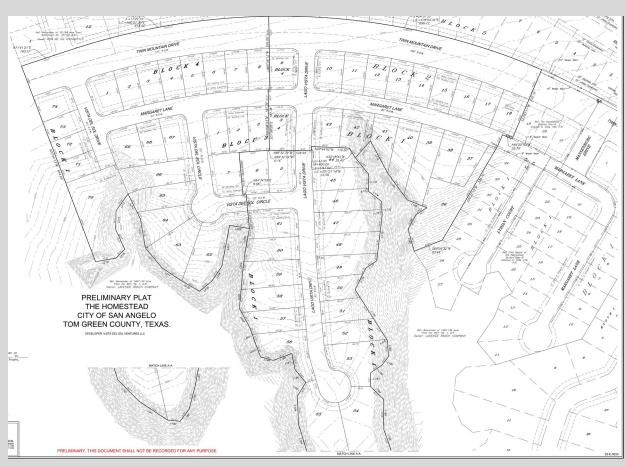
3 – 36SFL, 4A - 18 SFL, 4B - 19 SFL, 5 - 33 SFL Vista Del Sol developers



The Homestead



Preliminary Plat 63 SFL Vista Del Sol developers



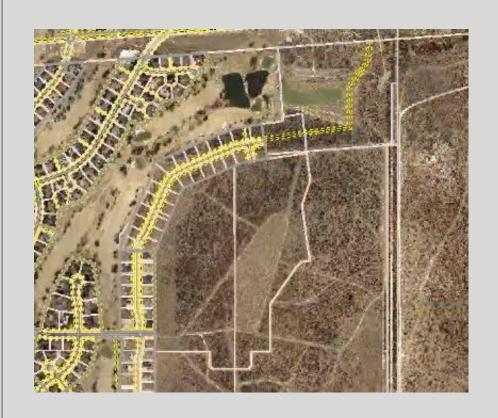
Southland Hills 22, 23, 24

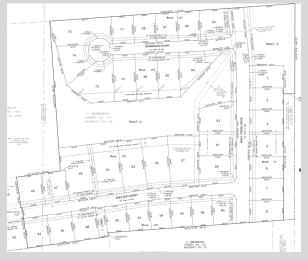


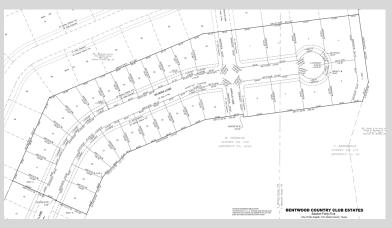
37.5 acres off Valleyview & Stone Canyon 171 SFL - The Duncan Group




Bentwood 43, 44, 45





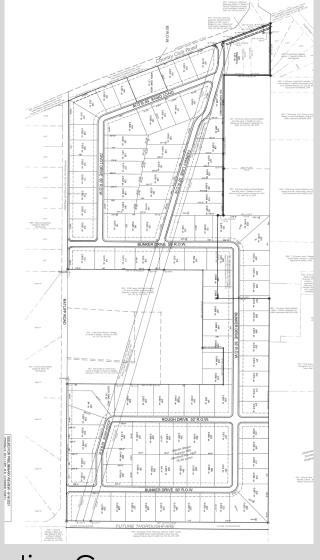


Sect. 43 - 39 SFL, Sect. 44 - 34 SFL, Sect. 45 - 33 SFL



Fairway Downs

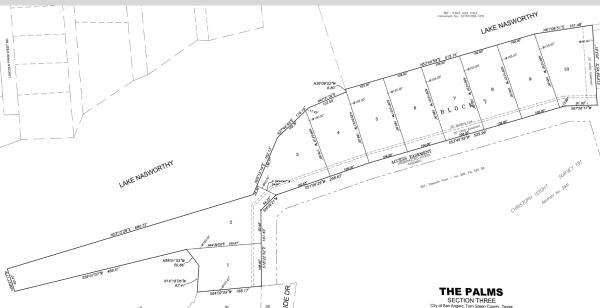




Country Club Road & Ratliff Rd, Dorando Construction Group ETJ – looking to annex - 116 SFL

The Palms






Psalms 100 Development by Russell Gully Large 100x200 lots off Lake Nasworthy, 10 SFL

Windsor Estates - Wall





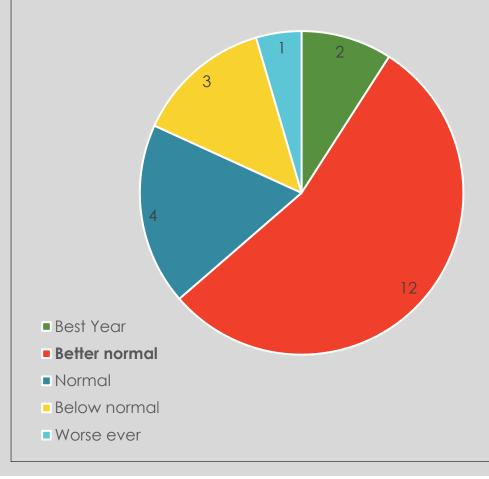


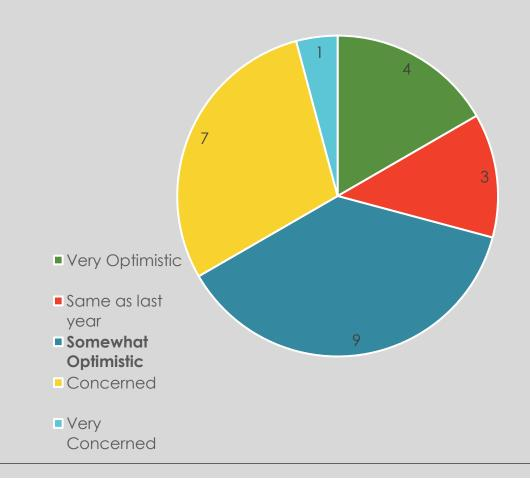
Development by Todd Whittley
113 – 1.03 to 1.38acres in Wall School District off Hawk Ave

BUILDER SURVEY

How would you summarize 2021?

How do you feel about 2022?



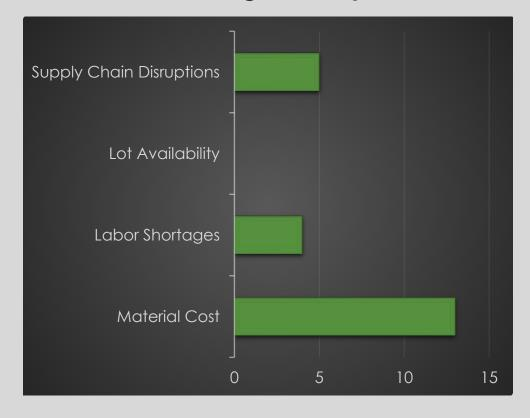


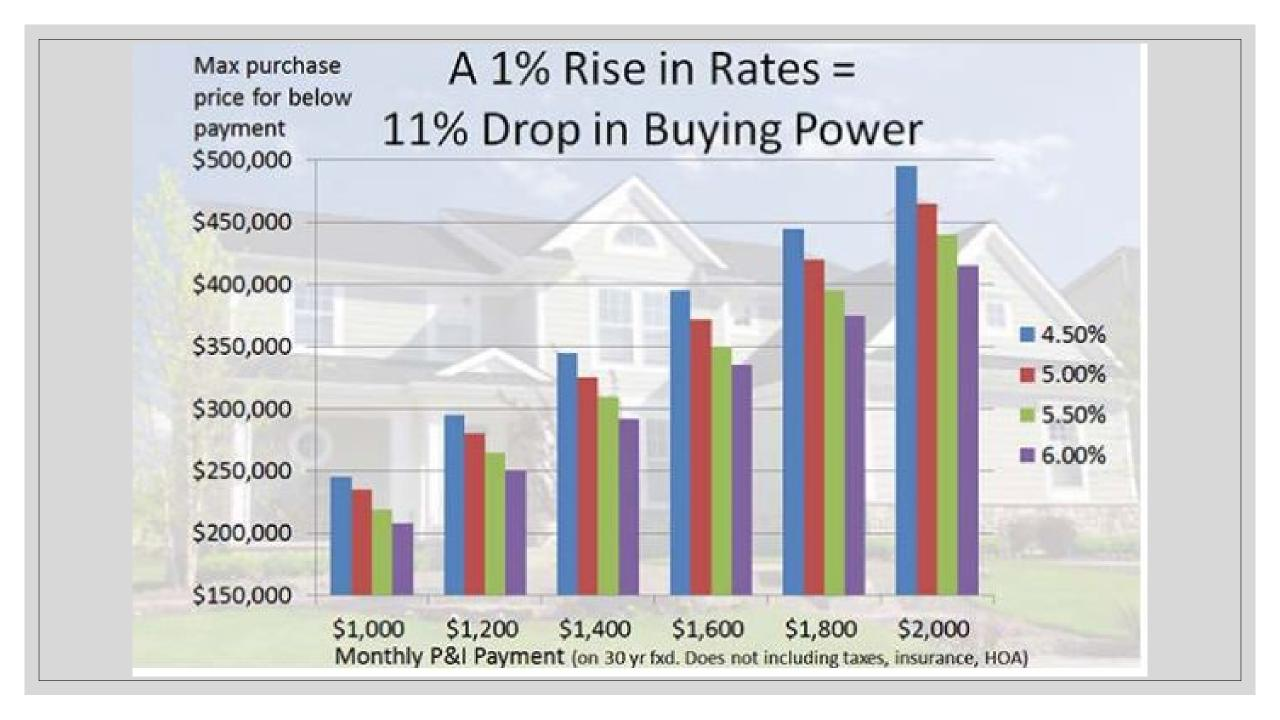
BUILDER SURVEY

How many homes do you expect to build this year?



What is the greatest threat to the building industry?





WHAT TO EXPECT FOR 2022

- Elevated inflation tighter labor market & growing wages
- Higher Interest Rates NAHB foresees rates to increase three times in 2022
- Increased lumber costs current administration reinstituted tariffs on lumber
- Continued home price appreciation demand for housing continues

QUESTIONS

HBASA.COM

